

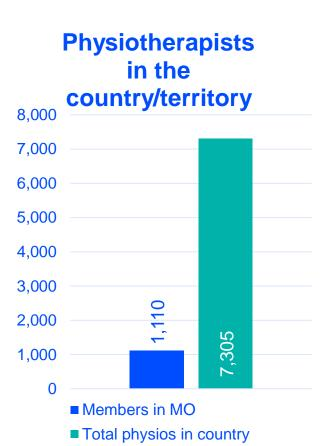
**TAIWAN** 

ANNUAL MEMBERSHIP CENSUS



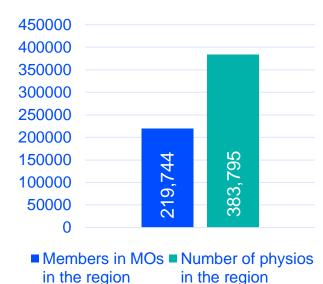
## TAIWAN PHYSIOTHERAPIST NUMBERS





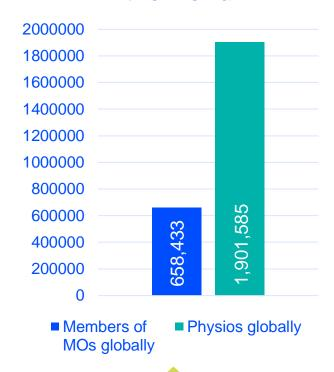
15% of physiotherapists in the country/territory are members of the Taiwan Physical Therapy Association

# Physiotherapists in the Asia Western Pacific region of World Physiotherapy



**57%** of physiotherapists in the region are members of a World Physiotherapy member organisation

## Physiotherapists in the world

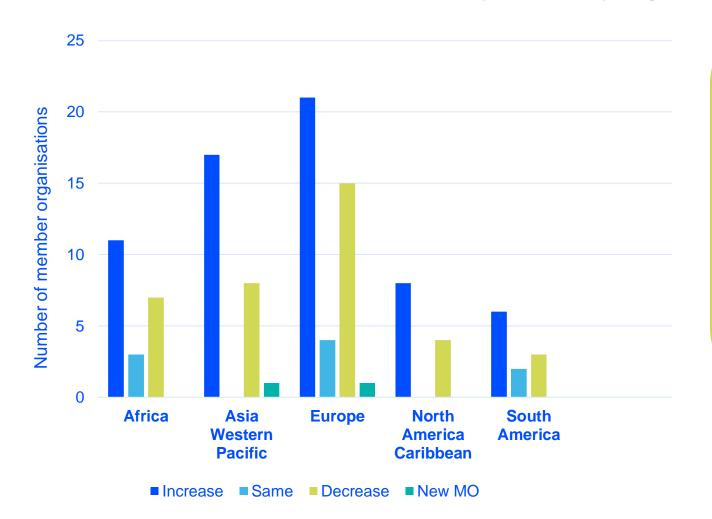


**35%** of physiotherapists in the world are members of a World Physiotherapy member organisation

## AWP MEMBERSHIP CHANGE



Number of new member organisations and member organisations which have increased, decreased or kept the same membership in each World Physiotherapy region





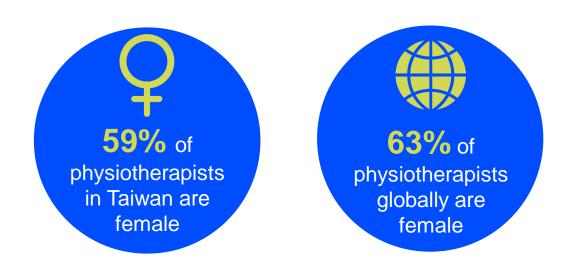
In your region 65% of member organisations have increased their membership



Total membership of the Asia Western Pacific region has increased by 49,575 individual members

## TAIWAN GENDER

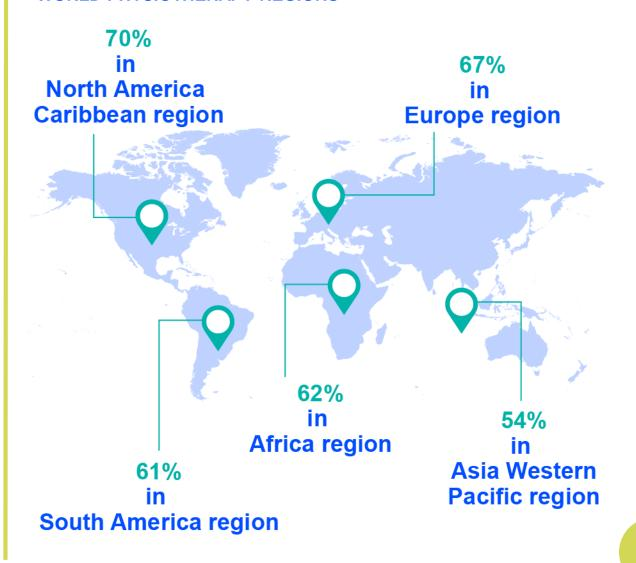




The **3 countries** with the highest % of **female** physiotherapists in your region




## PERCENTAGE OF FEMALE PHYSIOTHERAPISTS IN WORLD PHYSIOTHERAPY REGIONS



## **AWP COVID-19 PANDEMIC IN YOUR REGION**





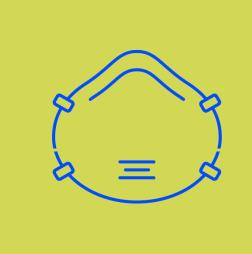
**73%** 

of member organisations in the Asia Western Pacific region have carried out advocacy on behalf of their members during the COVID-19 pandemic



85%

of countries/territories in the region had to **stop clinical practice** at some point during the pandemic



42%

of countries in the
Asia Western Pacific
region reported
challenges for
physiotherapists
accessing PPE

## **AWP COVID-19 PANDEMIC IN YOUR REGION**



What actions did member organisations in your region take to support their members during the COVID-19 pandemic?



21

member
organisations
offered COVID-19
specific online
education or
training



14

member organisations facilitated access to personal protective equipment for physiotherapists



7

member organisations arranged other support for their members

**73%** 

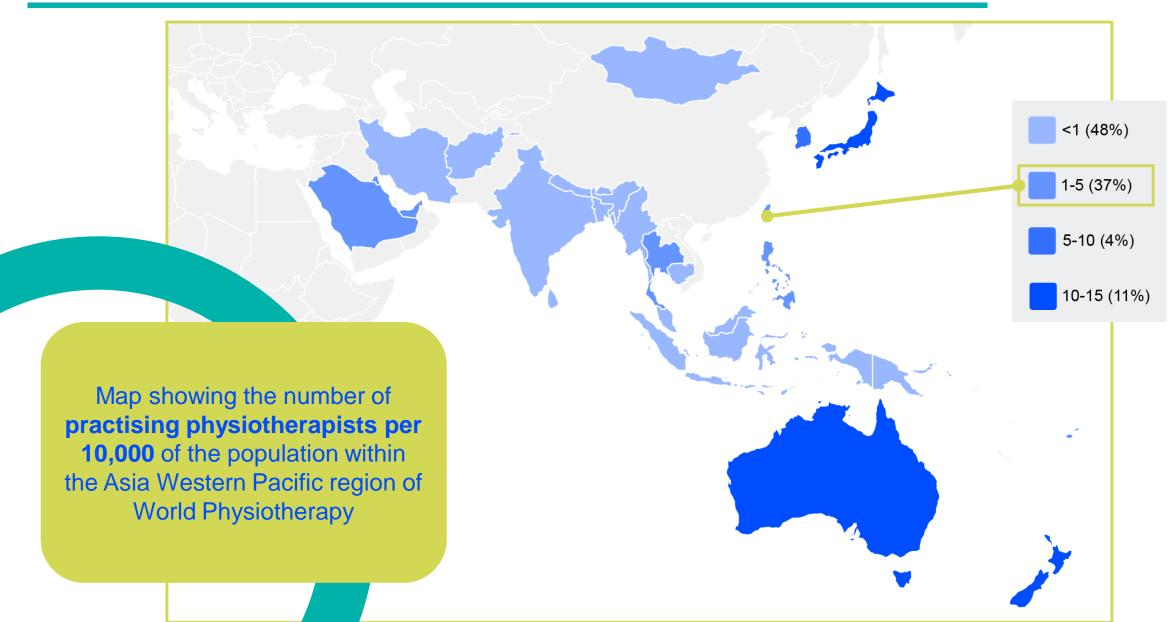
of national **conferences** in the Asia Western Pacific region were **cancelled or postponed** due to the COVID-19 pandemic

**54%** 

of countries in the Asia
Western Pacific region
had to cancel or
postpone continuous
professional
development (CPD)
activities due to the
COVID-19 pandemic

## **AWP IN YOUR REGION**

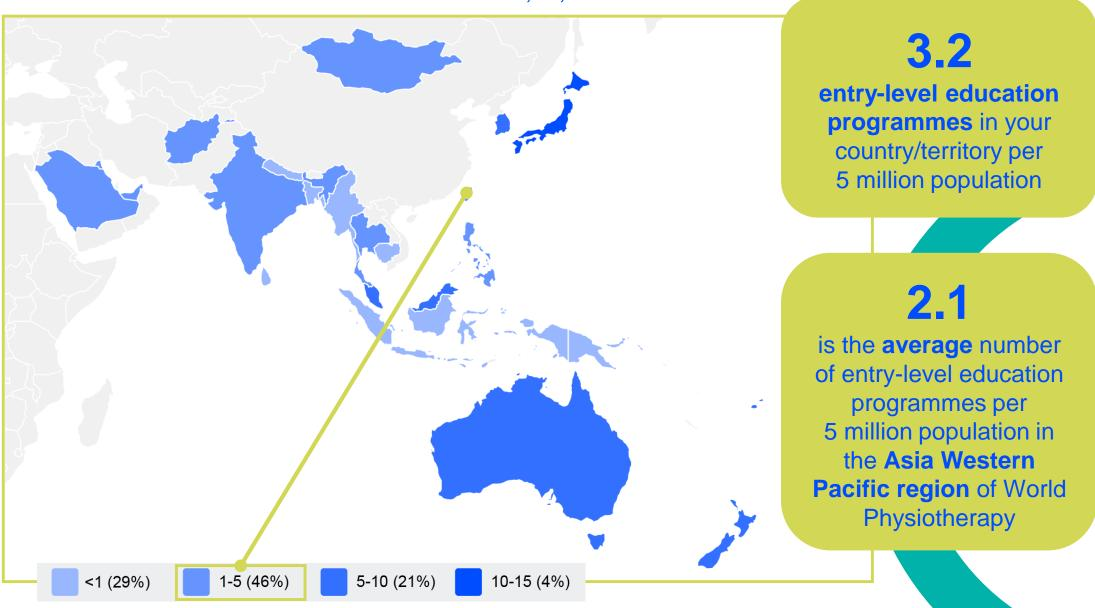




## AWP ENTRY-LEVEL PROGRAMMES



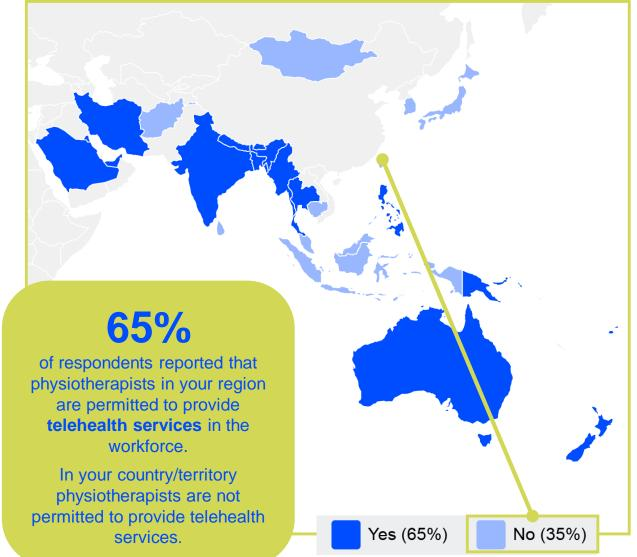
#### NUMBER OF ENTRY LEVEL EDUCATION PROGRAMMES PER 5,000,000 POPULATION



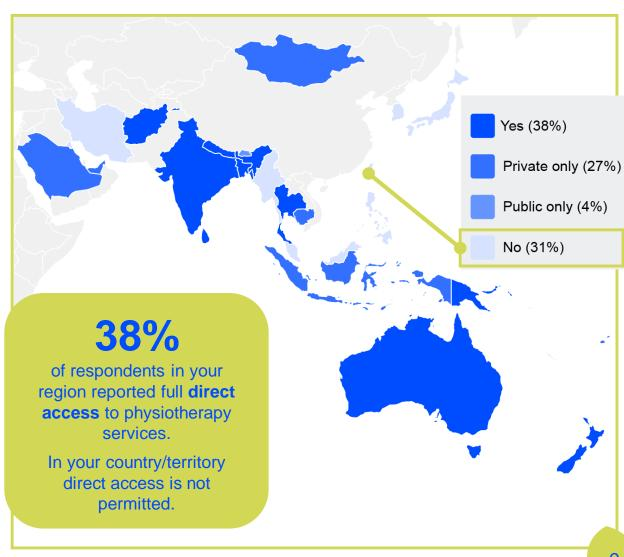
## AWP PRACTICE IN YOUR REGION



## ARE PHYSIOTHERAPISTS PERMITTED TO PROVIDE TELEHEALTH SERVICES?



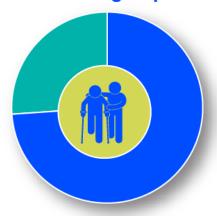
## CAN PHYSIOTHERAPISTS IN YOUR COUNTRY/TERRITORY TREAT PEOPLE WITHOUT A REFERRAL FROM A MEDICAL DOCTOR?



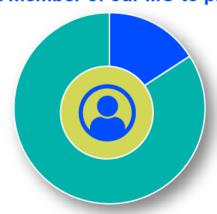
## **GLOBAL A PICTURE OF THE PROFESSION**



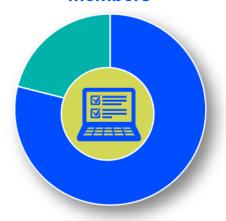
74% recognise special interest groups



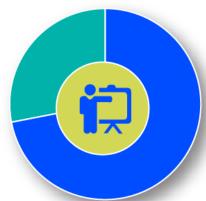
16% of countries a physiotherapist has to be a member of our MO to practice



79% provide CPD for their members



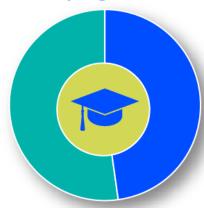
71% have postgraduate education



58% have support personnel to work with physiotherapists



48% have access to PhD programmes



## **GLOBAL RESPONSE TO SURVEY**



#### WORLD PHYSIOTHERAPY MEMBER ORGANISATIONS FROM THE FOLLOWING COUNTRIES RESPONDED:

Africa Region	Asia Western Pacific Region		European Region		North America Caribbean Region	South America Region
Benin	Afghanistan	Singapore	Albania	Latvia	Bahamas	Argentina
Cameroon	Australia	Sri Lanka	Austria	Lebanon	Barbados	Bolivia
Congo (Democratic Republic)	Bangladesh	Taiwan	Belgium	Liechtenstein	Bermuda	Brazil
Ethiopia	Bhutan	Thailand	Bosnia and Herzegovina	Lithuania	Canada	Chile
Eswatini	Cambodia	United Arab Emirates	Bulgaria	Luxembourg	Guyana	Colombia
Ghana	Fiji		Cyprus	Malta	Haiti	Costa Rica
Ivory Coast	Hong Kong		Czech Republic	Montenegro	Jamaica	Ecuador
Kenya	India		Denmark	Netherlands	Panama	Mexico
Madagascar	Indonesia		Estonia	Norway	St Lucia	Peru
Malawi	Japan		France	Poland	Suriname	Uruguay
Mali	Korea (South)		Finland	Portugal	Trinidad and Tobago	Venezuela
Morocco	Kuwait		Georgia	Romania	United States	
Namibia	Macau		Germany	Slovakia		
Niger	Malaysia		Greece	Slovenia		
Nigeria	Mongolia		Hungary	Spain		
Rwanda	Myanmar		Iceland	Sweden		
Senegal	Nepal		Ireland	Switzerland		
South Africa	New Zealand		Israel	Turkey		
Togo	Papua New Guinea		Italy	Ukraine		
Uganda	Philippines		Jordan	United Kingdom		
Zimbabwe	Saudi Arabia		Kosovo			

The survey was sent to World Physiotherapy's 122 member organisations, of which 111 responded, representing a 91% response rate.

### **STAY IN TOUCH**





Find out more about physiotherapy around the world:

Global profiles



Follow
World Physiotherapy
on social media
@WorldPhysio1951



Discover World
Physiotherapy's
new website:
www.world.physio

#### **DISCLAIMER**

- The data in this report is based on responses to annual surveys sent to World Physiotherapy's member organisations.
- In 2020 the annual survey was sent to 122 member organisations and 111 responded.
   The census date was 30 June 2020.
- Some data in this report has been collated from other sources available to World Physiotherapy.
- If you have any questions or concerns, or want to make changes to your country's data, please contact membershipcensus@world.physio.